


# PAPER SPINNER


Yana Mohanty

**Imathgination LLC** 


### You have prepared

Print this spinner template, and follow these instructions






### Goal: create new folds so you have




### New fold

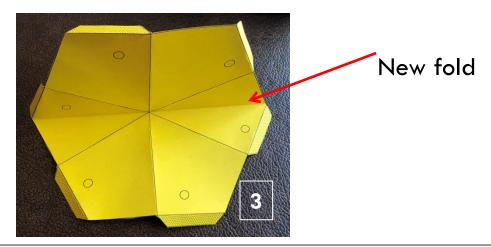
4



Fold in half with printed side inside





Hexagon sides are on top of each other







#### Make the same 3 folds with other half





#### Printed side out






Make sure circles match!

### Continue all the way around







## Ready to spin!

